

Ø22.5 Control stations & Enclosures Metallic Series Pressure Die Casting Extra Height Characteristics

General Control Stations & Enclosures These are Ø22.5 metallic series Control Stations available in variety of sizes ranging from one way to four way. They are in two forms: • Complete • For customer assembly These control stations use metal bezel pushbuttons & pilot lights, which offers a wide choice of circular & square type of actuators. The following can be assembled in these control stations: 1. Non-illuminated pushbuttons from series 2PS & P2PS with cover mounting 2. Pilot light of series 2PL... 3. Pushbuttons of clip-on series 4PS... with cover mounting elements, 4. Clip on series 4PL pilot light along with clip type lamp (LED) 5. Mono-block Pushbuttons from 3PS... series

Pilot lights from 3PL... series

These are also available in Ø30.5 cutout on request

Complete Stations	Pre-assembled
	These are complete, ready to install, stations fitted with 1 to 3 buttons to cater for the most commonly encountered functions e.g.
	1.0 Emergency Stop, with: • 1 red, push to stop, turn to release, mushroom head pushbutton Product Codes: 2004A13 Ø22.5 metallic one way (Pressure Die casting Extra height) with cover grey RAL 7032 & black housing fitted with 2PSML401
	2.0 Start or Stop, with: 1 flush spring return pushbutton, 1 red, push to stop, turn to release, mushroom head pushbutton Product Codes: 2004C13 Metallic series two way enclosure (pressure die casting extra height), cover grey RAL 7032 housing black fitted with 2PSF310 & 2PSF401 with START STOP legend plate 2005C07 2way pressure die casting extra height enclosure RAL7032 with 2PSML402 & 2PSF310

Stations for customer	To be assembled by Customer
assembly	

These stations are for assembly by the user & offer cover mounting method:

Cover Mounting Method

The electrical blocks are mounted directly beneath the heads.

It is possible to assemble stations with 1 to 4 heads, each of which can be combined with:

- 3 electrical blocks (contact or light) of Clip-on type
- 2 electrical blocks (contact) of S series

The actuator head offers a wide choice of head types such as:

- Spring return (marked or unmarked)
- · Spring return twin headed
- Spring return, mushroom head
- Latching mushroom head
- Selector with standard or long handle & key switches



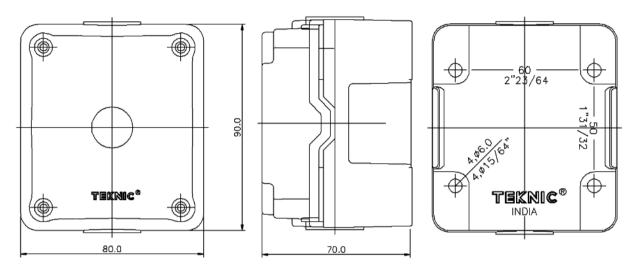
Ø22.5 Control stations & Enclosures Metallic Series Pressure Die Casting Extra Height Characteristics

Accessories	For Actuators & Pilot lights		
	Legend plate can be made available as per requirement.		
	MS canopies available on request.		
Environment			
Ambient air temperature	: -25 to +70°C (storage /operation)		
Degree of Protection	: IP65 as per IEC/EN 60947-1; 4X,12 as per UL50		
Material & colors	: Made up of Cast Aluminium. All other part		
	Available in Powder coated shades. The fol		
	Powder coating. Other standard colors can	be made available on request.	
	COVER	HOUSING	
	YELLOW	BLACK	
	GREY RAL 7032	BLACK	
Cable entries	: M20X1.5; 2nos at top & bottom position		
Earthing	: 2Nos. provided internally in the housing.		
Safety regulations			
	The unit may only be installed and commissioned by personnel who are familiar with both these instructions & the current regulations for health and safety at work and accident prevention. Ensure local regulations are met especially those relating to safety.		
Caution	Caution		
	The conduit hubs are to be connected to the conduit before being connected to the enclosure. To maintain the environmental rating of this enclosure, install in any openings only UL Listed or Recognized conduits hubs or control devices with the same environmental ratings as the enclosure, in compliance with the installation instructions of the device.		

Dimensions

Note: All dimensions are in mm unless otherwise stated

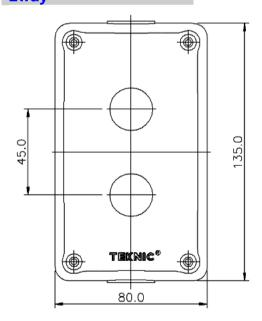
1way

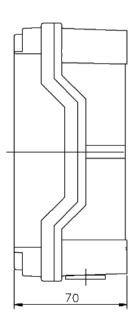


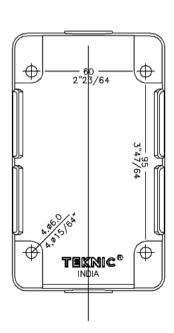
Following variations are available in 1way empty enclosure

Ī	Sr. No.	Color of cover	Color of housing	Product code
Ī	1	Yellow	Black	7002A10
ſ	2	Grey RAL 7032	Black	7001A13

2way





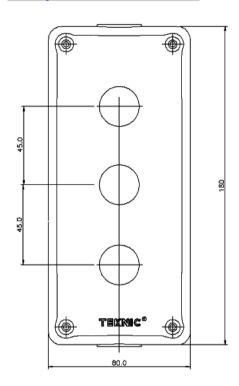


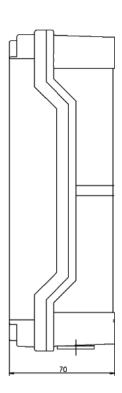
Following variations are available in 2way empty enclosure

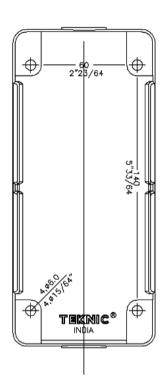
	Sr. No.	Color of cover	Color of housing	Product code
ſ	1	Yellow	Black	7002C10
Ī	2	Grey RAL 7032	Black	7001C13

Dimensions (Contd.)

3way





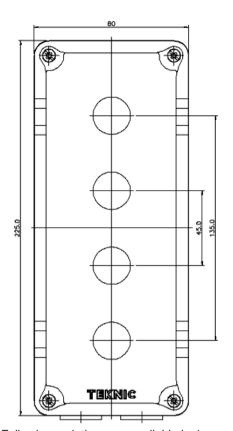


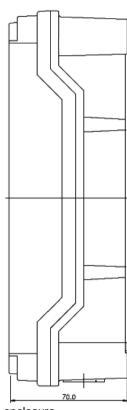
Following variations are available in 3way empty enclosure

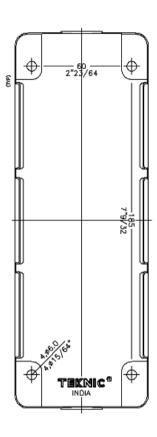
Sr. No.	Color of cover	Color of housing	Product code
1	Yellow	Black	7002E11
2	Grey RAL 7032	Black	7001E13

Dimensions (Contd.)

4way







Following variations are available in 4way empty enclosure

	Sr. No.	Color of cover	Color of housing	Product code
ĺ	1	Yellow	Black	7001G13
ſ	2	Grey RAL 7032	Black	7002G10